The inheritance of chemical phenotype in *Cannabis sativa* L. (III): variation in cannabichromene proportion

E. P. M. de Meijer · K. M. Hammond · M. Micheler

Received: 21 April 2008 / Accepted: 7 August 2008 / Published online: 23 August 2008 © Springer Science+Business Media B.V. 2008

Abstract The mechanism that controls the proportion of cannabichromene (CBC), a potential pharmaceutical, in the cannabinoid fraction of Cannabis sativa L. is explored. As with tetrahydrocannabinol (THC) and cannabidiol (CBD), CBC is an enzymatic conversion product of the precursor cannabigerol (CBG). CBC is reported to dominate the cannabinoid fraction of juveniles and to decline with maturation. This ontogeny was confirmed in inbred lines with different mature chemotypes. A consistent CBC presence was found in early leaves from a diverse clone collection, suggesting that CBC synthase is encoded by a fixed locus. Morphological variants possessing a 'prolonged juvenile chemotype' (PJC), a substantial proportion of CBC persisting up to maturity, are presented. PJC is associated with a reduced presence of floral bracts, bracteoles, and capitate-stalked trichomes. Genetic factors causing these features were independent of the allelic chemotype locus B that was previously postulated and regulates THC and CBD synthesis and CBG accumulation. In contrast to previously described Cannabis chemotypes, the cannabinoid composition of PJCs showed plasticity in that reduced light levels increased the CBC proportion. The ability of PJC plants to enable the production of pharmaceutical raw material with high CBC purity is demonstrated.

E. P. M. de Meijer (\boxtimes) · K. M. Hammond · M. Micheler GW Pharmaceuticals plc., Porton Down Science Park, Salisbury, Wiltshire SP4 0JQ, UK e-mail: edm@g-pharm.com

Keywords Cannabichromene · *Cannabis* · Chemotype · Genotype · Ontogeny · Plasticity

Introduction

Cannabinoid biogenesis

Cannabis plants synthesise and accumulate cannabinoids as carboxylic acids (e.g., cannabichromenic acid, CBCA). In this paper these compounds will be indicated by the abbreviations for their neutral forms. The most common cannabinoids, those with a pentyl side chain, are cannabidiol (CBD; Adams et al. 1940; Mechoulam and Shvo 1963), delta 9-tetrahydrocannabinol (THC; Gaoni and Mechoulam 1964a), cannabichromene (CBC; Gaoni and Mechoulam 1966) and cannabigerol (CBG; Gaoni and Mechoulam 1964b).

The first specific step in the pentyl cannabinoid biosynthesis is the condensation of geranylpyrophosphate (GPP) with olivetolic acid (OA) into CBG. This reaction is catalysed by the enzyme geranylpyrophosphate:olivetolate geranyltransferase (GOT; Fellermeier and Zenk 1998). CBG is the direct precursor for each of the compounds THC (Taura et al. 1995), CBD (Taura et al. 1996) and CBC (Gaoni and Mechoulam 1966; Morimoto et al. 1997, 1998). The different conversions of CBG are enzymatically catalysed, and for each reaction an enzyme has been identified: THC acid synthase (Taura et al. 1995), CBD acid synthase (Taura et al. 1996) and CBC acid synthase



(Morimoto et al. 1997, 1998). Cannabinoids with propyl side chains, as identified by Vree et al. (1971) and de Zeeuw et al. (1972), result if GPP condenses with divarinic acid instead of OA, into cannabigerovarin (CBGV). The three cannabinoid synthase enzymes are not selective for the length of the alkyl side chain and convert CBGV into the propyl homologues of CBD, THC and CBC, which are indicated as cannabidivarin (CBDV), delta 9-tetrahydrocannabivarin (THCV) and cannabichromevarin (CBCV), respectively (Shoyama et al. 1984).

Cannabinoids are deposited in the non-cellular, secretory cavity of glandular trichomes. Sirikantaramas et al. (2005) confirmed the presence of the central precursor CBG and an exclusive THC synthase activity in the secretory cavity and concluded that this is not only the site of THC accumulation but also of its biosynthesis. As THC, CBD and CBC all result from CBG conversions, it was suggested that CBD and CBC are also synthesised in the secretory cavity. Mahlberg and Kim (2004) report that glandular trichomes are exclusively specialised to synthesise high amounts of cannabinoids and that other tissues contain only very low levels. They recognised three types of glandular trichomes: the small bulbous and the large capitate-sessile form that are both present on leaf surfaces throughout the plant and the large capitatestalked form that develops after flower initiation on inflorescence bracts (small leaves) and bracteoles (structures enclosing the ovary). These authors report that the cannabinoid content of capitate-stalked glands is about 20 times that of capitate-sessile glands.

According to Taura et al. (1995, 1996), CBD and THC synthase are very similar in respect of their affinity for CBG ($K_{\rm m}$ values 134 and 137 μ M, respectively) and their catalytic capacity (turnover number $k_{\rm cat}$, 0.19 and 0.20 s⁻¹, respectively). The affinity of CBC acid synthase for the CBG substrate is higher ($K_{\rm m} = 23~\mu$ M) than that of CBD and THC synthase but, in contrast, its catalytic capacity is lower ($k_{\rm cat} = 0.04~{\rm s}^{-1}$) (Morimoto et al. 1998).

It has been previously concluded that the inheritance of CBD and THC composed chemotypes is controlled by a monogenic, co dominant mechanism (de Meijer et al. 2003). A single locus referred to as B, with two alleles, $B_{\rm D}$ and $B_{\rm T}$, encoding CBD and THC synthase respectively, was postulated. According to this model, a true-breeding, strongly CBD predominant plant has a $B_{\rm D}/B_{\rm D}$ genotype at the B locus, a

true-breeding, strongly THC predominant plant has a $B_{\rm T}/B_{\rm T}$ genotype and plants with substantial proportions of both CBD and THC are heterozygous $B_{\rm D}/B_{\rm T}$. de Meijer and Hammond (2005) concluded that plants accumulating the precursor CBG have a mutation of $B_{\rm D}$ called $B_{\rm 0}$, in the homozygous state, which encodes for a poorly functional CBD synthase. The genetic control of the CBC biosynthesis remains to be clarified. de Meijer et al. (2003) briefly addressed two options: a further allele $B_{\rm C}$ at the B locus, encoding CBC synthase, or the involvement of a completely different locus that may or may not be allelic.

The occurrence of cannabichromene in *Cannabis* chemotypes

To discriminate between quantitative and qualitative aspects of cannabinoid accumulation, de Meijer et al. (2003) considered the yield of a certain cannabinoid as a complex trait. In this view, quantitative yield components, including the total cannabinoid content, are polygenic, not related to specific metabolic pathways and are heavily affected by the environment. In contrast, the cannabinoid composition strictly depends on the metabolic pathways followed by the plant to convert common precursors into specific end products. This paper focuses on chemotype in the latter qualitative sense of the proportions of the pertinent cannabinoids within the total cannabinoid fraction.

According to several reports, chemotypes with high proportions of CBC appear to be a juvenile expression. Shoyama et al. (1975), Rowan and Fairbairn (1977) and Vogelmann et al. (1988) reported a shift from high CBC proportions, or even CBC predominance in young seedlings or cuttings towards a strong THC predominance in the same plants at maturity. Morimoto et al. (1997, 1998) reported a development from strong CBC predominance to strong CBD predominance.

The proportion of CBC in the total cannabinoid fraction may also vary under the influence of photoperiod and light quality. Valle et al. (1978) compared the cannabinoid composition of flowering plants grown under a 10 and 12 h photoperiod, respectively, and found that the 12 h treatment increased THC content and decreased CBC content. Mahlberg and Hemphill (1983) examined the effect of light on the cannabinoid composition of the vegetative leaves of a THC predominant strain. Unlike THC production,



CBC production was maintained at comparable or greater levels under light-stressed conditions than in daylight controls. As a result, the CBC/THC ratio increased significantly under light-stress. It was concluded that the processes of both synthesis and accumulation of CBC are independent of those for THC.

In mature inflorescences of drug, fibre and undomesticated strains from a wide range of origins, CBC commonly occurs as a minor constituent beside much more substantial proportions of THC and/or CBD. In reports on large-scale germplasm evaluations, mature plants are usually characterised by the contents of the major cannabinoids CBD and THC, whereas CBC is often neglected (e.g., Small and Beckstead 1973; de Meijer et al. 1992; Small and Marcus 2003). Turner and Hadley (1973) however, found that certain drug strains are devoid of CBD and have CBC as a minor component beside THC. Baker et al. (1983) reported on the minor presence of CBC in CBD-predominant plants from Sri Lanka and India. Beutler and Der Marderosian (1978) analysed samples from Mexican and Siberian plants and their cross progeny. They found a constant presence of CBC in all plants, occupying a 3-9% proportion of the total cannabinoid fraction. Hillig and Mahlberg (2004) examined the cannabinoid profile of a representative germplasm collection and classified the individual plants into three discrete chemotypes: strongly THC predominant; strongly CBD predominant and intermediate. CBC was detected as a minor compound in each category but not in all plants.

Yotoriyama et al. (1980) presented a chromatogram of a Japanese THC-predominant fibre strain showing only a trace of CBD and a CBC peak with an area similar to the THC peak. Plants reaching such substantial CBC proportions at maturity are uncommon. Holley et al. (1975), in one of the few reports on such plants, listed samples from India with CBC proportions up to 64% of the total cannabinoid fraction and with THC as the major complementary cannabinoid, although it is not explicitly specified as to whether these samples originated from mature plants. In the germplasm screening preceding our breeding programme, two accessions showing an unusual CBC proportion at maturity were identified. A clone with a CBC proportion of 58%, and a complementary cannabinoid fraction dominated by CBD, was selected from an Afghan hashish landrace. The second source was a Korean fibre landrace, which comprised mainly THC/CBC plants with CBC proportions ranging from 7% to 58%.

Aim of this work

This paper aims to extend the genetic model for chemotype inheritance in *Cannabis* (de Meijer et al. 2003; de Meijer and Hammond 2005), by exploring the mechanisms that control the CBC proportion in the cannabinoid fraction. To this purpose breeding experiments were conducted with chemotypes characterised by contrasting CBC proportions at maturity. With the focus on CBC, a study of the ontogenetically and environmentally induced variation in chemotype also appeared essential.

Materials and methods

Chemotype monitoring

Table 1 presents five female inbred lines that were grown for periodic assessments of their cannabinoid contents. Up to five seedlings per line were evaluated under similar glasshouse conditions. Plants were kept under permanent light for the first 2 weeks after emergence. Then, to induce flowering, the 24 h photoperiod was dropped to 19 h and further gradually reduced by 15 min per day. When the photoperiod reached the level of 11 h, it was kept constant until the end of the experiment. The onset of flowering was visible in all plants by the day the 11 h photoperiod was reached. Commencing shortly after seedling emergence, at weekly intervals, and always around mid-day, samples were taken from the most recently developed tissues. These were, in order: (a) the last expanded apical stem leaves; (b) the last expanded inflorescence leaves; (c) bracteoles, bracts and leaves from inflorescences with white, immature stigma; (d) bracteoles, bracts and leaves from inflorescences with brown, mature stigma. In addition, the question of whether the same tissue shows changes in cannabinoid composition in the course of ageing was investigated. Leaflets were periodically sampled from a fixed leaf pair at the 3rd or 4th stem node. Per plant, per sampling date, the samples were individually extracted and analysed as described below. The respective cannabinoid contents were totalised and the individual cannabinoids were quantified as relative



Table 1 Characteristics of materials used in the chemotype monitoring and the breeding experiments

Code	Generation/type	Source population	Putative	Cannal	oinoid co	omposition ^a		
			genotype	CBD	CBC	CBGM ^b	THC	CBG
Lines used in chemoty	ype monitoring experime	ent						
55.6.2.6.4.21	S ₄ inbred line	'Haze', marijuana strain	$B_{\mathrm{T}}/B_{\mathrm{T}}$	0.5	1.7	0.4	95.6	1.9
2001.22.6.20.14	S ₃ inbred line	$((Afghan \times Skunk) \times (Haze \times Skunk))$	$B_{\mathrm{D}}/B_{\mathrm{D}}$	91.2	2.9	1.0	3.7	1.2
2002.2.4.42	S ₂ inbred line	$((Afghan \times Skunk) \times (S. Italian fibre hemp))$	B_0 / B_0	8.7	3.4	0.1	0.4	87.4
RJ97.11.23	S ₂ inbred line	Afghan hashish landrace	? ^c	61.9	30.6	4.2	2.5	0.8
2000.577.118.3.5	S ₃ inbred line	Korean fibre landrace	? ^c	0.8	22.4	7.3	69.3	0.2
CBC rich breeding pro	ogenitors							
2000.577.118	Non-inbred seedling	Korean fibre landrace	? ^c		33.0	9.9	57.1	
2000.577.121	Non-inbred seedling	Korean fibre landrace			39.5	7.8	52.7	
RJ97.11	Non-inbred clone	Afghan hashish landrace	? ^c	33.2	57.8	6.8	2.2	

^a The proportions (% w/w) of the individual cannabinoids in the total cannabinoid fraction assessed at maturity

proportions of the total content. Per accession, per sampling date, mean cannabinoid proportions were calculated.

In order to determine whether a certain presence of CBC is a universal, albeit transitory, characteristic of *Cannabis*, early stem leaves from 178 vegetative cuttings from our clone library, representative of a variety of source populations, were analysed for cannabinoid content.

Breeding experiments

Only the high CBC parental materials for the progenies studied are presented in Table 1. The various true breeding cross parents that were THC or CBG predominant and at maturity had only trace amounts of CBC are not included. The female clone RJ97.11 was selected at HortaPharm B.V., Amsterdam, The Netherlands. The Korean fibre landrace 2000.577, from which two female seedlings were used for breeding experiments, came from the Cannabis collection at Plant Research International (formerly CPRO), Wageningen, The Netherlands. All progenies were produced from female parents only. In order to self-fertilise or mutually cross female plants, a partial masculinisation was chemically induced. Isolating plants in paper bags throughout the generative stage ensured the self-fertilisations. The distribution of chemotypes in segregating progenies was determined and χ^2 values were calculated to test the conformity of observed segregation ratios to those expected on the basis of hypothesised models. Three sets of breeding experiments were performed:

- Direct inbreeding of the source materials with a high CBC proportion.
- Crossing of material with a high CBC proportion (original source material or inbred offspring directly derived from it) and various THC predominant materials (putative genotype B_T/B_T, de Meijer et al. 2003) and various CBG predominant materials (putative genotype B₀/B₀, de Meijer and Hammond 2005). Inbreeding of the resulting progenies.
- Mutual crossing of two different high CBC inbred lines, one based on the Afghan and the other on the Korean parental source. Inbreeding of the resulting progeny.

Study of the effect of light intensity on the CBC proportion

It was noticed that plants tended to show higher CBC proportions when, for self-fertilisation, they were grown in paper isolation bags. To investigate this effect systematically, five CBC rich female clones were grown under different levels of photosynthetically



^b Cannabigerol-monomethylether

^c A priori unknown

active radiation (PAR). Two clones (M240, M271) were derived from the Afghan breeding source, one (M274) from the Korean breeding source, and two (M272, M273) were selected from Afghan × Korean cross progenies. In M271, the cannabinoid fraction complementary to CBC was a mixture of CBD and THC in comparable amounts. In the other clones the complementary cannabinoid fraction was dominated by CBG. Initially, all cuttings were kept under identical conditions of permanent light: a 2 week rooting phase under an average PAR level of 7/57 W/m² (12/12 h) and, after transplanting to 31 pots, another 2 weeks of vegetative development under an average PAR level of 38/94 W/m² (12/12 h). For generative development and maturation, they were then subjected to a 12 h photoperiod for 60 days. During this stage the cuttings were placed under four different levels of PAR, on average of 67.4, 37.9, 23.3 and 0.9 W/m² respectively, as measured just above the canopy. Actual PAR values were automatically recorded at 5-min intervals and for the entire generative stage cumulative PAR was estimated at 174.5, 98.2, 60.3 and 2.3 MJ/m², respectively. The areas with varying light levels were constructed in a single glasshouse compartment with horizontal and vertical shading of different densities. Fans insured sufficient air circulation. Temperature and relative air humidity were constant within the four light regimes. Per regime, five to eight cuttings per clone were fully randomised and spaced in a density of 16 plants/m². Edging plants of similar age and size were used to avoid margin effects on the test cuttings. At maturity, the botanical raw material of each cutting (BRM: the total mass of leaves, floral leaves, bracts and bracteoles) was dried, weighed and homogenised and its cannabinoid content and cannabinoid composition were assessed. Yields of BRM and cannabinoids in g/cutting were multiplied by 16 and expressed as yields in g/m². Per clone, treatment effects were tested (Anova F-test, P = 0.05) and treatment means were compared pair-wise by Fisher's LSD method (P = 0.05).

The assessment and the expression of cannabinoid composition

Mature floral clusters from every plant considered in the breeding experiments were sampled. For the chemotype monitoring experiment, various types of immature and mature samples were taken as specified above. Sample extraction and GC analysis took place as described by de Meijer et al. (2003). The identities of the detected compounds were confirmed by GC-MS. Cannabinoid peak areas were converted into dry weight concentrations using a linear calibration equation obtained with a CBD standard range. The contents of the individual cannabinoids were expressed as weight percentages of the dry sample tissue. Weight proportions of the individual cannabinoids in the total cannabinoid fraction were used to characterise the cannabinoid composition.

Results

Chemotype monitoring

Figure 1 presents the cannabinoid composition during the life cycle as assessed in the latest developed tissues of true-breeding THC predominant-, CBD predominant-, CBG predominant and Afghan and Korean inbred lines. All the lines considered showed a strong presence of CBC shortly after emergence which declined with ageing. The plants predominant in THC at maturity had a CBC proportion in the total cannabinoid fraction (P_{CBC}) of about 40% 3 days after emergence. This proportion gradually decreased over a 10-week period and stabilised at about 1–3% in the immature floral samples (Fig. 1a). The first true leaves of the lines predominant in CBD and CBG at maturity had a P_{CBC} of about 90%. Then the P_{CBC} rapidly reduced and after only 3 weeks, still in the stage that primary stem leaves were sampled, a level of about 1-5% was reached. This percentage remained stable for their remaining lifetime (Fig. 1b, c). The Afghan and Korean inbred lines showed a P_{CBC} of about 90% shortly after emergence which decreased more slowly than in the aforementioned materials and stabilised at the more substantial level of ca. 25% of the cannabinoid fraction of the mature floral samples (Fig. 1d, e). The true-breeding THC, CBD and CBG predominant inbred lines showed an increase in total cannabinoid content during the sampling period from ca. 0.8–11%, 0.7–10% and 0.25–4%, respectively. This parameter was therefore negatively correlated with the declining P_{CBC} value (r = -0.80, -0.38)and -0.57 for the three lines respectively). In the Afghan and the Korean inbred lines, the total cannabinoid content varied between 1% and 3% throughout



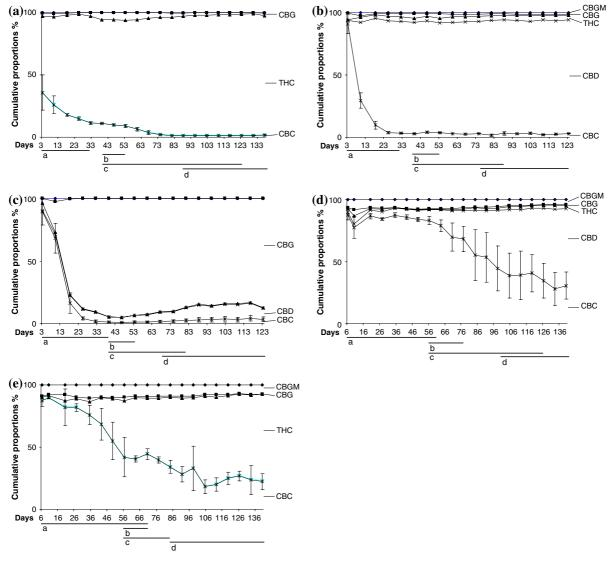


Fig. 1 The cannabinoid composition, represented as cumulative proportions of the total cannabinoid fraction, in the course of the life time of various inbred lines. *X*-axes present the sampling time in days from seedling emergence. Solid lines under the *X*-axes specify the tissue that was sampled: (a) the latest expanded apical stem leaves; (b) the latest expanded inflorescence leaves; (c) bracteoles, bracts and leaves from inflorescences with white, immature stigma; (d) bracteoles, bracts and

the sampling period and showed little correlation with ${\rm P}_{\rm CBC}.$

The samples which were periodically taken from different leaflets of a fixed primary leaf pair, preserved the same cannabinoid composition throughout the entire sampling period in all the accessions (data not shown). The early vegetative leaves from all accessions in the clone library contained CBC. It was

leaves from inflorescences with brown, mature stigma. (a) A true-breeding THC predominant inbred line (putative genotype $B_{\rm T}/B_{\rm T}$). (b) A true-breeding CBD predominant inbred line (putative genotype $B_{\rm D}/B_{\rm D}$). (c) A true-breeding CBG predominant inbred line (putative genotype $B_{\rm D}/B_{\rm D}$). (d) An inbred line directly derived from the Afghan RJ97.11 source clone. (e) An inbred line directly derived from the Korean 2000.577.118 seedling

the major cannabinoid in 4.5% of the samples and the second in 78%.

Breeding experiments

Results are presented in terms of the proportions of CBG, CBD, CBC and THC. In all parental materials and progenies, these four cannabinoids together



Table 2 The total cannabinoid content and the proportion of CBC in the cannabinoid fraction in the successive inbred generations from the source materials RJ97.11 and 2000.577

Source accession	Generation	No. of plants	Total cannabinoid content (% w/w) Mean ± SD	Proportion of CBC (%) Mean ± SD
RJ97.11	S_0	1	3.88	57.8
	S_1	29	2.93 ± 0.72	66.3 ± 7.4
	S_2	37	2.69 ± 0.84	57.7 ± 13.4
	S_3	5	3.48 ± 0.65	36.0 ± 10.1
2000.577	S_0	2	1.47 ± 0.22	36.2 ± 3.3
	S_1	20	1.34 ± 0.54	35.0 ± 10.5
	S_2	30	3.71 ± 1.87	26.5 ± 11.7
	S_3	10	2.67 ± 0.97	38.0 ± 9.2

occupied on average 95% or more of the cannabinoid fraction. The single complementary cannabinoid was cannabigerol-monomethyl-ether (CBGM), which is not discussed.

Inbreeding of progenitors with a high proportion of CBC

Within the inbred generations of RJ97.11, the absolute contents of CBC and CBD were uncorrelated: r = 0.17, 0.08 and -0.11 for the S_1 , S_2 and S_3 respectively. Table 2 gives means and standard deviations for the total cannabinoid content and P_{CBC} of the successive inbred generations from RJ97.11. In the course of inbreeding there was no systematic trend noticeable in either the mean values or the variabilities of these characteristics. Within generations, the variation in the cannabinoid proportions was considerable, but discontinuity in the pattern of cannabinoid composition was not observed and the parental plant and the consecutive inbred generations of this line were essentially constant in respect of their CBC/CBD chemotype.

The absolute contents of CBC and THC within the inbred generations of 2000.577 showed limited correlation: r = 0.12, 0.21 and 0.66 for the $\rm S_1$, $\rm S_2$ and $\rm S_3$, respectively. Means and standard deviations for the total cannabinoid content and $\rm P_{CBC}$ of the 2000.577 inbred generations did not show a systematic trend (Table 2). Within generations, the variation in the cannabinoid proportions was substantial but gradual and there was no segregation into discrete chemotypes. The parental mixed CBC/THC chemotype was expressed by all individuals of the generations observed.

Crosses of Afghan high P_{CBC} plants with various THC and CBG predominant materials

All 14 F_1 s, irrespective of whether they resulted from crosses of Afghan derived plants with true breeding THC predominant or CBG predominant plants, were chemotypically uniform and only had a limited P_{CBC} (Table 3). Hybrids resulting from an Afghan \times THC predominant cross (nos. 1, 2, 5, 9, 11, 14) had chemotypes predominated by CBD and THC and within an F_1 the absolute CBD and THC contents were strongly correlated (r values generally 0.8–0.9). All F_1 plants resulting from Afghan \times CBG predominant crosses (nos. 3, 4, 6, 7, 8, 10, 12, 13) were strongly CBD predominant.

The stack bar diagram of Fig. 2a presents the chemotypes of the parental plants and the F₁s of one of the Afghan \times THC predominant crosses (Table 3, cross no. 11). Figure 2b shows the distribution of chemotypes in the large pooled F₂ (Table 3, F₂s M, N and O) that was based on three randomly chosen inbred F₁ plants from this cross and comprised 244 individuals. Irrespective of the CBC proportion, 59 plants with a THC/CBD content ratio ranging from 0.00 to 0.053 were CBD predominant; 121 contained both THC and CBD in a comparable proportion (THC/CBD content ratio range 0.33-3.88) and 64 plants were THC predominant (THC/CBD content ratio \geq 18.87). With a χ^2 value of 0.22, a 1:2:1 segregation ratio is readily accepted (threshold for acceptance at P = 0.05: $\chi^2 < 5.99$). Within the three discrete segregant groups based on the THC/CBD content ratios, individuals in Fig. 2b are sorted by increasing P_{CBC}. It appears that within each group, the first ¾ of the plants have low P_{CBC} values up to approximately



Table 3 Chemotypical data for F₁ and F₂ progenies resulting from crosses between Afghan plants (P1) with a high proportion of CBC (P_{CBC}), and various true breeding THC and CBG predominant materials (P2)


CDQ D	CDG predominant materials (F2)	III IIIatvi.	Idis (F 2)									
Cross	P1 P _{CBC}	P2 P _{CBC}	F ₁ P _{CBC} min-avg-max	No. of F ₁ plants	F_2 progeny	F ₂ low P _{CBC} range ^a (min–max)	No. of F_2 low P_{CBC} plants	F ₂ high P _{CBC} range ^a (min–max)	No. of F ₂ high P _{CBC} plants	χ^2 value ^b	3:1 accepted $P = 0.05$	R-value ^c Ctot-P _{CBC} (F ₂ s)
1	71.4	1.8	3.2-4.2-7.7	32	A	0.0–5.3	5	38.9–69.5	4	1.81	Yes	-0.70
					В	0.0 - 14.0	39	27.5–73.6	6	1.00	Yes	-0.51
2	77.5	1.8	1.9–3.1 –8.2	24	C	1.3-9.0	35	30.0–60.6	12	0.01	Yes	99.0-
3	77.5	1.5	3.1-3.5-4.0	2	D	0.0 - 12.9	78	18.2–91.8	23	0.27	Yes	-0.62
4	63.9	1.5	4.0-5.0-5.9	2	田	8.9-6.0	10	25.2-84.5	9	1.33	Yes	99.0-
5	71.4	2.5	3.3-4.3-5.3	6	Щ	0.0–7.8	29	15.1–58.7	13	0.79	Yes	-0.70
					G	1.3–7.4	39	17.9–69.1	9	3.27	Yes	99.0-
9	71.4	0.3	-7.1-	1	Н	0.0–8.6	19	55.0-90.9	ю	1.52	Yes	-0.48
7	71.4	1.5	-8.9-	1	I	2.7-12.1	27	14.5–95.4	10	0.08	Yes	-0.48
8	77.5	0.0	2.2-5.2-7.9	7	J	0.0-11.1	57	14.7–94.6	18	0.04	Yes	-0.32
6	63.9	2.5	2.7-2.9-3.3	4	K	0.0–5.8	38	22.6–37.4	5	4.10	No	09.0-
10	63.9	2.2	4.9–7.1–10.8	21	Γ	0.0-10.9	47	14.1–87.0	31	9.04	No	-0.61
11	58.3	3.5	2.2-3.3-7.2	34	M	0.0-10.0	40	14.1–71.1	12	0.10	Yes	-0.48
					Z	0.0-13.3	77	17.0–78.3	20	0.99	Yes	-0.64
					0	0.0 - 10.2	69	17.4–82.2	26	0.28	Yes	-0.59
12	41.4	0.0	0.0 - 2.2 - 10.1	47	Ь	0.0-13.6	71	17.9–100.0	25	90.0	Yes	-0.20
13	39.0	0.0	0.0-1.0-3.6	22	0	0.0-13.0	52	17.6–100.0	25	2.29	Yes	-0.48
14	57.8	2.9	2.3-4.8-12.3	28	R	0.0–12.6	13	23.1–36.7	2	1.09	Yes	-0.28
					S	0.0–4.9	10	23.2–34.9	2	0.44	Yes	-0.41
							755		252	0.00	Yes	

^a Per F₂ the segregant groups 'low P_{CBC}' and 'high P_{CBC}' were discriminated on the basis of a discontinuity in the ranked P_{CBC} values

 $^{\circ}$ The coefficient of correlation between the total cannabinoid content and P_{CBC}



 $^{^{}b}$ χ^{2} values were calculated to test conformity to the model of a single Mendelian locus with a recessive allele, encoding 'high P_{CBC} ' and a dominant allele encoding 'low P_{CBC} '. The χ^{2} threshold for acceptance at P = 0.05 is 3.84



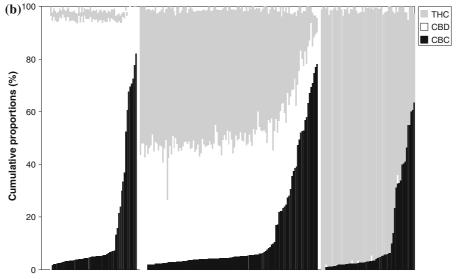


Fig. 2 Stack bar diagrams showing the cannabinoid composition of the clone RJ97.11 (P1) and a true-breeding THC predominant plant (P2) and their hybrid F_1 (a) and F_2 (b). For the representation of the F_2 , the 244 plants were primarily classified

on the basis of their CBD/THC content ratio. Subsequently, within the three resultant groups, individuals were sorted by increasing proportion of CBC

8% whereas, after a sudden increase, the latter ${}^{1}\!\!/4$ shows ${}^{1}\!\!/4$ shows ${}^{1}\!\!/4$ shows ${}^{1}\!\!/4$ values of 15–80%. A higher ${}^{1}\!\!/4$ was observed in individuals with relatively low total cannabinoid content. For the 244 ${}^{1}\!\!/4$ plants presented in Fig. 2b, these two characteristics were negatively correlated (r=-0.51).

Chemotypical data on P_{CBC} for all the 14 crosses between Afghan high P_{CBC} plants and various low P_{CBC} , THC or CBG predominant materials is summarised in Table 3. In all the F_2 s, comparable distributions

of the P_{CBC} values were found as illustrated in Fig. 2b, and there was also a consistent negative correlation between P_{CBC} and the total cannabinoid content. When ranked by P_{CBC} value, all F_2 progenies showed a clear discontinuity in the P_{CBC} inclination trend and some also showed a clear gap in the P_{CBC} value range (e.g. A, B, C, E). This separates ca. 75% of the individuals with a narrow range of lower values from ca. 25% with a wide range of higher values. For 17 of the 19 F_2 s that were considered, χ^2 tests



Progeny	P _{CBC} lov	P _{CBC} low			gh		Total	$\chi^{2 a}$	3:6:3:1:2:1
	CBD	CBD/THC	THC	CBD	CBD/THC	THC			Accepted $P = 0.05$
A	3	2	0	1	1	2	9	7.30	Yes
В	10	19	10	2	7	0	48	3.78	Yes
C	8	12	15	2	6	4	47	6.90	Yes
F	10	10	9	3	7	3	42	3.52	Yes
G	14	15	10	3	2	1	45	7.68	Yes
K	10	15	13	1	3	1	43	6.74	Yes
M	8	22	10	2	5	5	52	2.41	Yes
N	21	37	19	2	13	5	97	3.45	Yes
O	16	33	20	10	11	5	95	3.64	Yes
R	5	3	5	0	2	0	15	6.51	Yes
S	3	4	3	0	2	0	12	2.22	Yes
All	108	172	114	26	59	26	505	9.64	Yes

Table 4 Dihybrid segregation in F_2 progenies resulting from crosses between Afghan high P_{CBC} plants, with a complementary fraction of mainly CBD, and various low P_{CBC} , true breeding THC predominant materials

Per progeny, per chemotype category, the number of individuals is given

accepted a 3:1 segregation ratio for the low P_{CBC} versus the high P_{CBC} group. The F_2 s from the Afghan \times CBG predominant crosses (D, E, H, I, J, L, P, Q) consistently reached higher P_{CBC} values than the F_2 s from the Afghan \times THC predominant crosses.

All F_2 s from the Afghan × THC predominant crosses segregated into fairly pure CBD plants, mixed CBD/THC plants and fairly pure THC plants in a 1:2:1 ratio (accepted by χ^2 tests, data not shown), based on discontinuities in the THC/CBD ratio of the complementary cannabinoid fraction and irrespective of P_{CBC}. The segregation was clear-cut. General THC/CBD value ranges for the chemotype classes over all F₂s of this type were: CBD predominant ($0 \le THC/CBD \le 0.09$), mixed THC/ CBD (0.26 < THC/CBD < 3.88) and THC predominant (11.71 \leq THC/CBD). Data on the dihybrid segregation of the characters, P_{CBC} value and THC/CBD ratio are summarised in Table 4. For all F_2 s, χ^2 tests accepted a 3:6:3:1:2:1 segregation ratio for the variants (low P_{CBC}-CBD predominant):(low P_{CBC}-mixed THC/CBD): (low P_{CBC} -THC predominant):(high P_{CBC}-CBD predominant):(high P_{CBC}-mixed THC/ CBD):(high P_{CBC} -THC predominant).

Based on the predominance of either CBG or CBD in the cannabinoid fraction complementary to CBC,

the F_2s from the Afghan \times CBG predominant crosses segregated consistently into CBD predominant versus CBG predominant plants in a 3:1 ratio (accepted by χ^2 tests, data not shown). Five plants could not be classified by this criterion (Table 5, footnote 'b'). Data on the dihybrid segregation of the characters, P_{CBC} -value and predominance of either CBD or CBG in the complementary cannabinoid fraction, are summarised in Table 5. For seven of the eight F_2s , χ^2 tests accepted a 9:3:3:1 ratio for the variants (low P_{CBC} -CBD predominant):(low P_{CBC} -CBG predominant):(high P_{CBC} -CBD predominant).

As with the Afghan high P_{CBC} progenitor, the high P_{CBC} segregants did not produce the usual resinous flower clusters. Instead, they had leafy inflorescences with a few small bracteoles, and bracts that only carried sessile glandular trichomes and practically no stalked ones (Fig. 3).

Cross of Korean high P_{CBC} material with CBG predominant material

The F_1 resulting from the cross of the Korean inbred (S_3) line 2000.577.118.3.7 and a true breeding CBG predominant inbred line was uniform for chemotype (Fig. 4a). With a value range of 18.1–39.0%, P_{CBC}



a χ^2 values were calculated to test conformity to the model of two independent Mendelian loci. According to this model one locus has a recessive allele, encoding 'high P_{CBC} ', and a dominant allele encoding 'low P_{CBC} '. The other locus has two codominant alleles, encoding either CBD or THC predominance when homozygous, and a mixed CBD/THC chemotype when heterozygous. The χ^2 threshold for acceptance at P=0.05 is 11.07

Table 5 Dihybrid segregation in F_2 progenies resulting from crosses between Afghan high P_{CBC} plants, with a complementary fraction of mainly CBD and various low P_{CBC} , true breeding CBG predominant materials

Progeny	P _{CBC} low		P _{CBC} high		Total	$\chi^{2 a}$	9:3:3:1
	CBD predominant	CBG predominant	Cannabinoid complement CBD predominant	Cannabinoid complement CBG predominant			Accepted $P = 0.05$
D	62	16	13	10	101	4.95	Yes
E	7	3	5	1	16	1.78	Yes
Н	16	3	3	0	22	3.05	Yes
I	18	9	7	3	37	1.20	Yes
J	43	14	12	6	75	0.69	Yes
L	43	4	20	11	78	17.41	No
P^b	57	14	16	8	95	1.95	Yes
Q^b	43	9	15	6	73	2.28	Yes
All	289	72	91	45	497	11.44	No

Per progeny, per chemotype category, the number of individuals is given

was much higher than in the F₁s obtained with Afghan plants. The average P_{CBC} value of the eight F_1 plants was 30.0%, which is close to the parental average P_{CBC} value of 25.5%. Besides CBC, THC was the major cannabinoid in all F₁ plants and some individuals also had a minor proportion of CBD and/or CBGM. As with the Afghan based progenies, the F₁ individuals were self-fertilised to produce inbred F₂s. The chemotypes of the pooled F₂ plants, sorted by P_{CBC} are presented in Fig. 4b. The F₂ achieved a much wider P_{CBC} range than the F_1 : 8.6–69.3%. The average P_{CBC} of the 122 F₂ plants was 33.1%. In contrast with the F₂s obtained with Afghan plants, the pattern of P_{CBC} values did not show any discontinuity and the distribution of individuals over P_{CBC} classes followed a Gaussian pattern. In alignment with the F_2 s obtained with Afghan progenitors, P_{CBC} in this F_2 was also negatively correlated with the total cannabinoid content (r = -0.58). All Korean based high P_{CBC} plants had a poor plant habit in respect of drug production. The inflorescences were very open, floral bracts were virtually absent and the bracteoles were small and poorly covered with stalked glandular trichomes.

In the F₂, CBC was accompanied by a complementary cannabinoid fraction predominated by either

THC (in 90 plants) or CBG (in 32 plants). With a χ^2 value of 0.10, a 3:1 segregation ratio for THC versus CBG predominant is readily accepted (threshold for acceptance at P = 0.05: $\chi^2 < 3.84$).

Mutual cross of Afghan based and Korean based high P_{CBC} inbred material

A high P_{CBC} inbred F₂ individual selected from the (Korean × CBG predominant) progeny was crossed with a selected high P_{CBC} inbred F_2 individual originating from an (Afghan × CBG predominant) progeny. Figure 5 presents the chemotypes of the inbred F_2 parents and their mutual hybrid F_1 . The CBC proportion of the F₁ individuals is greatly reduced in comparison with the parental plants. The minimal, average and maximal P_{CBC} levels in the F₁ were 3.1–5.3–7.7%. The average total cannabinoid content of the 13 F_1 plants was 9.2% (range 7.4–11.2%) which by far exceeds the parental total cannabinoid contents of ca. 1% (Korean based inbred F₂ parent) and ca. 4% (Afghan based inbred F₂ parent). Besides CBC, the complementary cannabinoid fraction of the F₁s was consistently CBG predominant with a residual presence of CBD. In contrast with the parents, the F_1 individuals had fairly dense floral clusters consisting of bracteoles



a χ^2 values were calculated to test conformity to the model of two independent Mendelian loci. According to this model one locus has a recessive allele, encoding 'high P_{CBC} ' and a dominant allele encoding 'low P_{CBC} '. The other locus has a recessive allele, encoding CBG predominance and a dominant allele encoding CBD predominance. The χ^2 threshold for acceptance at P=0.05 is 7.82

 $^{^{\}rm b}$ One high ${\rm P_{CBC}}$ individual from progeny P, and four from Q were excluded. In these plants CBC was the single cannabinoid detected and so they could not be further classified on the basis of a complementary cannabinoid fraction

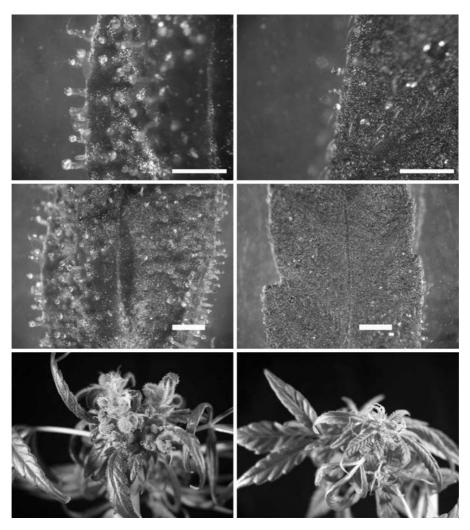


Fig. 3 Mature floral tissues of different inbred F_2 segregants resulting from an Afghan (high P_{CBC}) \times (low P_{CBC}) cross. Photographs on the left show a segregant with a negligible CBC proportion and photographs on the right show a segregant rich

in CBC. *Top*: bract surface detail (bar represents 100 µm); *middle*: bract surface overview (bar represents 5 mm); *bottom*: entire floral cluster (Photos by courtesy of T.J. Wilkinson)

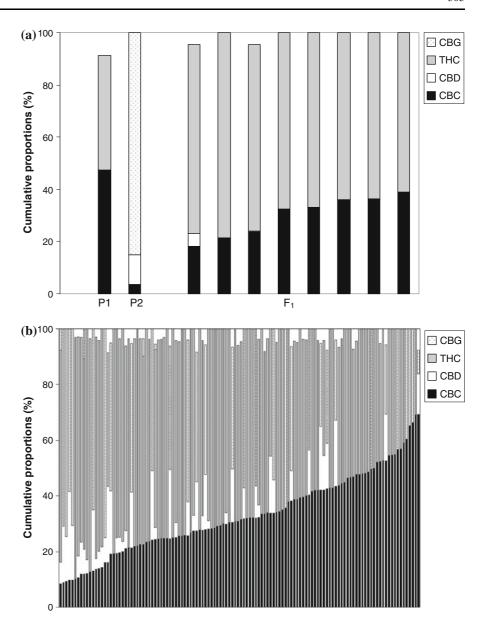
and bracts that were covered with normal densities of stalked glandular trichomes. A large F_2 generation of 195 individuals, obtained from a single F_1 plant, was evaluated. The total cannabinoid content ranged from 0.83% to 10.99% and P_{CBC} ranged from 6.23% to 100%, and both parameters were negatively correlated (r = -0.46). The ranked P_{CBC} values showed a slow trend for the majority of the P_{CBC} values and a somewhat steeper inclination for a minority at the end (Fig. 5b). F_2 individuals with high CBC proportions showed the morphological features as illustrated for such plants in Fig. 3. As in the F_1 , the complementary cannabinoid fraction was consistently CBG predominant with a residual presence of CBD.

Study of the effect of light intensity on the CBC proportion

Five CBC rich clones were grown under four different light intensities during a 60 days generative period. Under the most reduced light level, all plants died within the first 2 weeks of the experiment. Under the remaining regimes, variable numbers of plants survived until the end of the experiment. Their physiological maturity was demonstrated by a limited seed set due to a slight monoeciousness in one of the clones. Results for these regimes are presented in Table 6. With a reduction of light, all five clones showed an upward trend in $P_{\rm CBC}$. Those from the



Fig. 4 Stack bar diagrams showing the cannabinoid composition of the inbred seedling 2000.577.188.3.7 (P1) and a true-breeding CBG predominant plant (P2) and their hybrid F₁ (**a**) and F₂ (**b**). For both generations, plants were sorted by increasing proportion of CBC



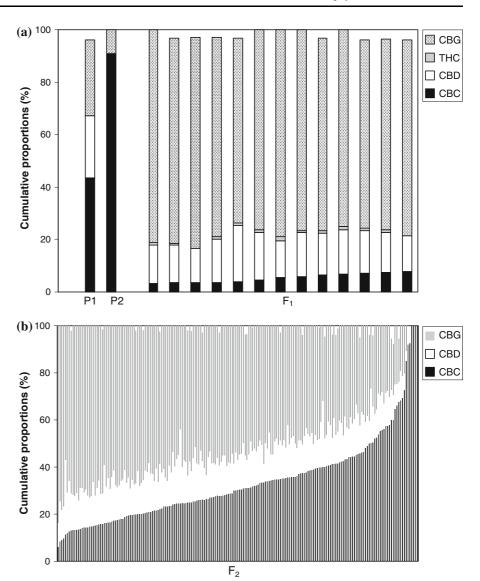
 60.3 MJ/m^2 area had a significantly (P = 0.05) higher P_{CBC} value than those under 174.5 MJ/m². No significant effect of light level on the absolute CBC content was found in the dry botanical raw material of four of the clones. Only the CBC content of M271 was significantly affected, but in this case light levels and CBC contents did not show a coherent trend. In contrast, with reduced light, the total cannabinoid content decreased significantly in four clones. With the exception of clone M274, the resultant CBC yield dropped considerably with reducing light, mainly due to a decreasing yield of botanical dry matter.

Discussion

All seedlings representing the previously postulated genotypes $B_{\rm T}/B_{\rm T}$, $B_{\rm D}/B_{\rm D}$ and B_0/B_0 , showed a gradual development from a major presence of CBC in juvenile tissues into a minor one in the generative tissues. The Afghan and Korean materials also showed a gradual sequential reduction of the CBC proportion during tissue development though the decline was slower and the CBC proportion stabilised at a higher level. In addition, a consistent and, generally, significant presence of CBC was found in early vegetative



Fig. 5 (a) Stack bar diagram showing the cannabinoid composition of a high P_{CBC} inbred individual P1 selected from a (Korean \times CBG predominant) progeny, a high P_{CBC} inbred clone P2 originating from an (Afghan \times CBG predominant) progeny and their hybrid F_1 . (b) The cannabinoid composition of an F_2 obtained from a self-fertilised F_1 plant



leaves from a large and diverse clone library. It appears that juvenile *Cannabis* tissue invariably shows a substantial proportion of CBC in the cannabinoid fraction, and that CBC-synthase activity is therefore a fixed feature. This finding is in agreement with Shoyama et al. (1975), Vogelmann et al. (1988) and Morimoto et al. (1997). If, as Hillig and Mahlberg (2004) report, CBC is not detected in certain mature flower samples, it is quite likely that its presence can be confirmed in earlier leaves of the corresponding plants.

The monitoring experiment showed that once a leaf is fully formed, its cannabinoid composition remains stable (also in agreement with Pacifico et al. 2008), so

the decline of the CBC proportion of subsequent tissues cannot be attributed to cannabinoid re-allocation and degradation. One possible cause could be organ-specific CBC synthase activity. It may affect the relative rates of the respective, competing CBG conversions in the subsequently formed tissues. Capitate-sessile trichomes occur in low densities on all aerial surfaces throughout the life cycle of the plant, whereas capitate-stalked trichomes occur in high density and exclusively on the floral bracts and bracteoles. Had CBC synthase activity been restricted to, or more prominent in, sessile trichomes, it would have explained the decline in CBC proportion once the inflorescences start to develop. Although the



Table 6 Means for the yield of dry botanical raw material (BRM), the total cannabinoid (Ctot) and CBC content in the homogenised BRM, the proportion of CBC in the total cannabi-

noid fraction ($P_{\rm CBC}$) and the resulting CBC yield, for five clones grown under three different light levels during a 60 days generative period

Clone	Cumulative PAR (MJ/m²)	No. of cuttings tested	No. of surviving cuttings	BRM yield (g/m²)	Ctot (% w/w)	CBC content ^a (% w/w)	P _{CBC} ^a (% w/w)	CBC yield ^a (g/m ²)
M240	174.5	7	7	356 a	2.46 a	1.18 a	49.0 a	4.27 a
	98.2	7	7	174 b	2.55 a	1.40 a	56.3 a	2.50 b
	60.3	7	4	144 b	1.50 b	1.21 a	82.5 b	1.76 b
M271	174.5	8	8	821 a	2.75 a	1.88 b	68.2 a	15.46 a
	98.2	8	8	483 b	2.98 a	2.10 a	70.3 ab	10.20 b
	60.3	8	8	248 с	2.14 b	1.53 c	71.6 b	3.87 c
M272	174.5	5	5	258 a	2.04 a	1.85 a	90.7 a	4.79 a
	98.2	5	5	120 b	1.92 a	1.85 a	96.7 b	2.18 b
	60.3	5	1	53 b	1.61 a	1.61 a	100.0 b	0.85 b
M273	174.5	6	6	257 a	3.61 a	0.53 a	14.7 a	1.35 a
	98.2	6	5	172 ab	2.58 b	0.59 a	24.0 b	0.95 ab
	60.3	6	2	109 b	1.36 c	0.45 a	33.5 b	0.49 b
M274	174.5	5	5	203 a	1.28 a	0.45 a	35.5 a	0.91 a
	98.2	5	5	126 a	0.92 b	0.39 a	42.8 b	0.48 a
	60.3	5	2	226 a	0.69 b	0.30 a	43.8 b	0.68 a

Light levels are indicated by the cumulative PAR estimated for the entire generative period. Means are based on the cuttings that survived until the end of the experiment. Per column, per clone, means showing a common letter are not different at P = 0.05

cannabinoid contents of individual gland types have been assessed (e.g., Mahlberg and Kim 2004), no statements on compartmentalised CBC synthase activity in sessile trichomes are available.

The fact that a relatively prominent $CBG \rightarrow CBC$ conversion coincides with a low cannabinoid metabolism, suggests that enzyme kinetics may also play a role in the observed profile changes. Taura et al. (1995, 1996) and Morimoto et al. (1998) reported different kinetic properties for CBC synthase versus CBD and/or THC synthase so it is conceivable that in $B_{\rm T}/B_{\rm T}$ -, $B_{\rm D}/B_{\rm D}$ - and $B_{\rm D}/B_{\rm T}$ -genotypes the competitive relationship of the reactions $CBG \rightarrow THC$, $CBG \rightarrow CBD$ and $CBG \rightarrow CBC$ is affected by the substrate concentration [CBG]. However, the decline of CBC in the B_0/B_0 inbred line, where CBC synthase is only competing with a weak CBD synthase (de Meijer and Hammond 2005), cannot be explained by this proposition. Perhaps, during the maturation of these plants, the rate at which CBG is produced by the enzyme GOT (Fellermeier and Zenk 1998) exceeds the combined turnover of CBC synthase and the weak CBD synthase, resulting in CBG accumulation.

A third possibility is that in ordinary low P_{CBC} plants, the CBC synthase gene is only expressed in the juvenile state and that the Afghan and Korean plants differ in the sense that, due to an inheritable factor, this gene expression is maintained throughout the adult stage.

To a certain degree, the juvenile high P_{CBC} cannabinoid composition persists as a relict in the inflorescences of the adult Afghan and Korean materials. To signify this phenotype as opposed to the ordinary low P_{CBC} chemotype, we propose the term 'prolonged juvenile chemotype' (PJC). Progenies obtained through self-fertilisation of PJC plants invariably expressed the chemotype of the parent involved. The variation in cannabinoid proportions among individual offspring was gradual and segregation into discrete chemotypes was not observed. This is quite distinct from what was found when mixed CBD/THC individuals were inbred (de Meijer et al. 2003): their offspring showed a clear-cut segregation pattern and comprised pure CBD-, mixed CBD/THC and pure THC chemotypes in a 1:2:1 ratio. Plants with mixed CBD/THC chemotypes were therefore considered to be heterozygous at



^a 'CBC' refers to the in total detected CBC alkyl homologues and degradants (CBC, CBCV, CBL)

a single chemotype locus. The absence of discrete chemotype segregation in their inbred progenies suggests that individuals with substantial amounts of either CBC and CBD (Afghan breeding source), or CBC and THC (Korean) are homozygous, or else that PJC has a polygenic background. Had CBC synthase been encoded by an allele B_C , of the same locus Bwhere the alleles B_T , B_D and B_0 encode the other synthases, the inbred offspring of a CBD/CBC plant (B_D) B_C) and a THC/CBC plant (B_T/B_C) should have segregated into different chemotypes in a 1:2:1 ratio. As this was not observed, the encoding of CBC synthase by a further allele B_C , at locus B can be excluded. The crosses of the Afghan CBD/CBC plants with true breeding THC predominant material (B_T/B_T) provide additional evidence against this model. The inbred F₂s of these crosses contained segregants with substantial proportions of each of the three compounds CBD, CBC and THC (Fig. 2b). As diploids only allow for the concurrent and substantial synthesis of two of these cannabinoids per locus and per genotype, the expression of such a triple compound chemotype precludes the possibility that CBC synthase is also encoded by a B allele.

The crosses between plants with contrasting CBC proportions demonstrated that the genetic factor responsible for PJC has a monogenic, recessive nature as far as the Afghan lineage (based on RJ97.11) is concerned. The dihybrid segregation data indicates that this factor is inherited independently from locus B. A cross involving a Korean high P_{CBC} parent yielded an F₁ with a gradual range of intermediate P_{CBC} values and an F_2 that did not segregate for P_{CBC} . This suggests a different, polygenic background for PJC in the Korean material. The mutual cross between Afghan and Korean based high P_{CRC} materials further supports the hypothesis that the shared feature of PJC is attributable to different genetic factors. The F₁ did not show PJC and its associated morphological features. This result is explicable if, in the case of the monogenic factor, the low P_{CBC} allele from the Korean parent dominates the PJC allele from the Afghan parent and if, vice versa for the polygenic factor, the Afghan low P_{CBC} genotype 'dilutes' the Korean PJC genotype. In the F₂ the PJC phenotype reappeared. The CBC proportion showed a wide range from 6% to 100% and the distribution of CBC proportions was intermediate between a discontinuous monogenic pattern and a Gaussian polygenic one. This is also in agreement with the hypothesis of different genetic backgrounds for PJC in the Afghan and Korean breeding sources.

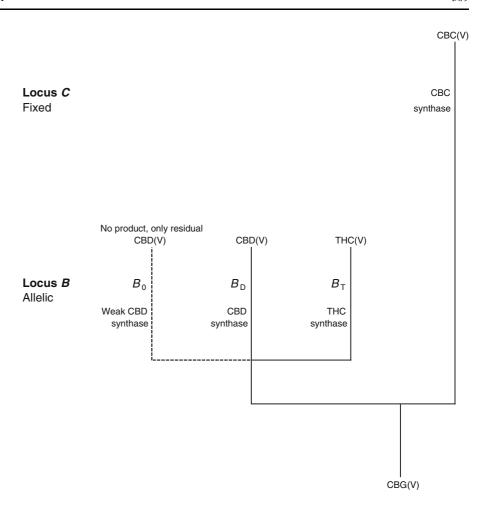
It is unlikely that variation in P_{CBC} at maturity is due to an allelic locus encoding differential CBC synthase activity. The finding that heterozygous individuals obtained through crosses with the Afghan plants show a low P_{CBC} chemotype, conflicts with such a hypothesis. It implies that a minimally active synthase suppresses the activity of a functional synthase. In a comparable circumstance, the opposite was found in the interaction of the minimally functional allele B_0 with the functional alleles B_D and B_T . In the heterozygous genotypes B_D/B_0 and B_T/B_0 , the functional allele dominates the expression of the minimally functional one (de Meijer and Hammond 2005). The apparently polygenic background of PJC in the Korean material is also counter to the hypothesis of an allelic chemotype locus. It appears more likely that the genetic factors responsible for PJC, primarily affect floral morphology. In particular, they reduce the formation of capitate-stalked trichomes that have a high cannabinoid metabolism. Consequently, in the generative stage, PJC plants will retain a relatively large proportion of sessile trichomes and a low cannabinoid content. Under such circumstances, as in juvenile plants, CBC synthase appears to be put in a stronger competitive position. As has been already argued, this may be due to a variety of reasons: CBC synthase activity that is relatively high in sessile trichomes; differential kinetic parameters of the synthases involved; or a prolonged juvenile CBC synthase gene expression.

The F_2 s from the Afghan × CBG predominant crosses reached higher P_{CBC} values than the F_2 s from the Afghan × THC predominant crosses. Apparently, the B_0/B_0 genotype, in which the pathway CBG \rightarrow THC is completely obstructed, and the pathway CBG \rightarrow CBD largely so, offers the best opportunities for breeding plants with a high purity of CBG's third conversion product, CBC. In such plants, CBC synthase is only competing against a weak CBD synthase.

With the experiment where five clones were grown under different light levels, we confirmed the finding of Mahlberg and Hemphill (1983) that light stress increases the CBC proportion in the total cannabinoid fraction. The CBC proportion increased because the absolute CBC content in the botanical raw material remains more or less stable under low light levels,



Fig. 6 Updated model for the regulation of the different conversions of CBG(V) by the independent loci B and C. Locus B has two common alleles, B_D and B_T , responsible for the conversion of CBG(V) into CBD(V) and THC(V) respectively. A mutation of $B_{\rm D}$, called $B_{\rm 0}$, encodes a weak CBD synthase and leads, in the homozygous state, to CBG(V) accumulation and residual CBD(V) production. In heterozygous genotypes, B_D and B_T dominate B_0 , whereas B_D and B_T are mutually codominant. Locus C is fixed and invariably encodes CBC synthase which converts CBG(V) into CBC(V). The activity of CBC synthase relative to CBD and/or THC synthase is variable. It is high in juveniles and in morphological variants lacking stalked glandular trichomes



whereas the content of the complementary cannabinoids CBD, THC and CBG decreases. The effect of light levels on the cannabinoid composition appears to be general and direct. The physiological development was not slowed down by reduced light, which could have led to an immature crop at harvest and an ontogenetic increase of the CBC proportion. In clone M272, a product of inbreeding an Afghan \times Korean, B_0/B_0 cross progeny, CBC approached absolute purity under reduced light. This demonstrates that by further optimisation of the PJC genotype and its growing conditions, pure CBC pharmaceutical raw material production will be feasible, albeit that CBC yields will be relatively low.

The statement that the polygenic, quantitative cannabinoid yield components, such as the total cannabinoid content, are not related to specific metabolic pathways and are therefore independent from the cannabinoid composition, has been previously made (de Meijer et al. 2003; de Meijer and Hammond 2005). This concept fully applies for the mutual ratios of the cannabinoids CBD, THC and CBG in mature chemotypes. Still, a nuance needs to be introduced with regard to CBC. Obviously, the features of morphological juvenility, low total cannabinoid content and high P_{CBC} , are inherited and segregate as a causally linked complex. It is also apparent that environment, specifically light intensity, has an effect on the cannabinoid composition of PJC plants, which is a deviation from the previous concept.

This paper adds the regulation of the pathway CBG → CBC to the model for chemotype inheritance that was previously presented by de Meijer et al. (2003) and de Meijer and Hammond (2005). The extended model, presented in Fig. 6, covers the conversions of CBG into CBD, THC and CBC, as well as the accumulation of CBG. Although variation in the CBC proportion of the cannabinoid fraction can be large, CBC synthase activity appears to be a fixed trait and is not, like CBD and THC synthase activity, under the control



of the allelic chemotype locus 'B'. It is proposed to indicate the fixed CBC synthase locus as 'C'. The major variation in the CBC proportion is ontogenetic. It is characterised by a substantial CBC proportion shortly after seedling emergence, a rapid decline during the juvenile development and a stabilisation at minor levels in mature inflorescences. Two inheritable variations that primarily affect floral development, resulting in a reduced presence of capitate-stalked glandular trichomes, are presented. A low total cannabinoid content and a substantial CBC proportion at maturity are associated with this morphological feature, indicated here as a 'prolonged juvenile chemotype'. Irrespective of CBC, the distribution of various compositions of CBD, THC and CBG, as observed in the current experiments, is fully in agreement with the previously published model for chemotype inheritance. However, the inverse relationship of CBC proportion and total cannabinoid content as observed in progenies from PJC plants, and the plasticity of the cannabinoid composition of PJC plants under different light levels are at variance with our preceding model.

Acknowledgements We are grateful to Giuseppe Mandolino for his useful comments on a primary version of the manuscript and to David Potter for introducing the possibility of a more prominent CBC biosynthesis in the sessile trichomes.

References

- Adams R, Hunt M, Clark JH (1940) Structure of cannabidiol, a product isolated from the marihuana extract of Minnesota wild hemp. J Am Chem Soc 62:196–200. doi:10.1021/ja01858a058
- Baker PB, Gough TA, Taylor BJ (1983) The physical and chemical features of *Cannabis* plants grown in the United Kingdom of Great Britain and Northern Ireland from seeds of known origin-Part II: second generation studies. Bull Narc 35:51–62
- Beutler JA, Der Marderosian AH (1978) Chemotaxonomy of Cannabis I. Crossbreeding between Cannabis sativa and C. ruderalis, with analysis of cannabinoid content. Econ Bot 32:387–394
- de Meijer EPM, Hammond KM (2005) The inheritance of chemical phenotype in *Cannabis sativa* L. (II): cannabiger-ol predominant plants. Euphytica 145:189–198. doi:10.1007/s10681-005-1164-8
- de Meijer EPM, van der Kamp HJ, van Eeuwijk FA (1992) Characterisation of *Cannabis* accessions with regard to cannabinoid content in relation to other plant characters. Euphytica 62:187–200. doi:10.1007/BF00041753
- de Meijer EPM, Bagatta M, Carboni A, Crucitti P, Moliterni VMC, Ranalli P et al (2003) The inheritance of chemical phenotype in *Cannabis sativa* L. Genetics 163:335–346

- de Zeeuw RA, Wijsbek J, Breimer DD, Vree TB, van Ginneken CA, van Rossum JM (1972) Cannabinoids with a propyl side chain in *Cannabis*. Occurrence and chromatographic behaviour. Science 175:778–779. doi:10.1126/science.175.4023.778
- Fellermeier M, Zenk MH (1998) Prenylation of olivetolate by a hemp transferase yields cannabigerolic acid, the precursor of tetrahydrocannabinol. FEBS Lett 427:283–285. doi:10.1016/S0014-5793(98)00450-5
- Gaoni Y, Mechoulam R (1964a) Isolation, structure and partial synthesis of an active constituent of hashish. J Am Chem Soc 86:1646–1647. doi:10.1021/ja01062a046
- Gaoni Y, Mechoulam R (1964b) The structure and synthesis of cannabigerol a new hashish constituent. Proc Chem Soc London, March 1964:82
- Gaoni Y, Mechoulam R (1966) Cannabichromene, a new active principle in hashish. Chem Commun 1:20–21. doi:10.1039/c19660000020
- Hillig KW, Mahlberg PG (2004) A chemotaxonomic analysis of cannabinoid variation in *Cannabis* (Cannabaceae). Am J Bot 91:966–975. doi:10.3732/ajb.91.6.966
- Holley JH, Hadley KW, Turner CE (1975) Constituents of *Cannabis sativa* L. XI: cannabidiol and cannabichromene in samples of known geographical origin. J Pharm Sci 64:892–894. doi:10.1002/jps.2600640546
- Mahlberg PG, Hemphill JK (1983) Effect of light quality on cannabinoid content of *Cannabis sativa* L. (Cannabaceae). Bot Gaz 144:43–48. doi:10.1086/337342
- Mahlberg PG, Kim ES (2004) Accumulation of cannabinoids in glandular trichomes of *Cannabis* (Cannabaceae). J Ind Hemp 9:15–36. doi:10.1300/J237v09n01_04
- Mechoulam R, Shvo Y (1963) Hashish-I, the structure of cannabidiol. Tetrahedron 19:2073–2078. doi:10.1016/0040-4020(63)85022-X
- Morimoto S, Komatsu K, Taura F, Shoyama Y (1997) Enzymological evidence for cannabichromenic acid biosynthesis. J Nat Prod 60:854–857. doi:10.1021/np970210y
- Morimoto S, Komatsu K, Taura F, Shoyama Y (1998) Purification and characterization of cannabichromenic acid synthase from *Cannabis sativa*. Phytochemistry 49:1525–1529. doi:10.1016/S0031-9422(98)00278-7
- Pacifico D, Miselli F, Carboni A, Moschella A, Mandolino G (2008) Time course of cannabinoid accumulation and chemotype development during the growth of *Cannabis sativa* L. Euphytica 160:231–240. doi:10.1007/s10681-007-9543-y
- Rowan MG, Fairbairn JW (1977) Cannabinoid patterns in seedlings of *Cannabis sativa* L. and their use in the determination of chemical race. J Pharm Pharmacol 29:491–494
- Shoyama Y, Yagi M, Nishioka I (1975) Biosynthesis of cannabinoid acids. Phytochemistry 14:2189–2192. doi:10.1016/S0031-9422(00)91096-3
- Shoyama Y, Hirano H, Nishioka I (1984) Biosynthesis of propyl cannabinoid acid and its biosynthetic relationship with pentyl and methyl cannabinoid acids. Phytochemistry 23:1909–1912. doi:10.1016/S0031-9422(00)84939-0
- Sirikantaramas S, Taura F, Tanaka Y, Ishikawa Y, Morimoto S, Shoyama Y (2005) Tetrahydrocannabinolic acid synthase, the enzyme controlling marijuana psychoactivity, is secreted into the storage cavity of the glandular trichomes. Plant Cell Physiol 46:1578–1582. doi:10.1093/pcp/pci166



- Small E, Beckstead HD (1973) Common cannabinoid phenotypes in 350 stocks of *Cannabis*. Lloydia 36:144–165
- Small E, Marcus D (2003) Tetrahydrocannabinol levels in hemp (*Cannabis sativa*) germplasm resources. Econ Bot 57:545–558. doi:10.1663/0013-0001(2003)057[0545:TLIHCS]2.0.
- Taura F, Morimoto S, Shoyama Y, Mechoulam R (1995) First direct evidence for the mechanism of delta-1-tetrahydrocannabinolic acid biosynthesis. J Am Chem Soc 38:9766– 9767. doi:10.1021/ja00143a024
- Taura F, Morimoto S, Shoyama Y (1996) Purification and characterization of cannabidiolic-acid synthase from *Cannabis sativa* L. J Biol Chem 271:17411–17416. doi:10.1074/jbc.271.29.17411
- Turner CE, Hadley K (1973) Constituents of *Cannabis sativa* L. II: absence of cannabidiol in an African variant. J Pharm Sci 62:251–255. doi:10.1002/jps.2600620214

- Valle JR, Vieira JEV, Aucelio JG, Valio IFM (1978) Influence of photoperiodism on cannabinoid content of *Cannabis* sativa L. Bull Narc 30:67–68
- Vogelmann AF, Turner JC, Mahlberg PG (1988) Cannabinoid composition in seedlings compared to adult plants of *Cannabis sativa*. J Nat Prod 51:1075–1079. doi:10.1021/np50060a004
- Vree TB, Breimer DD, van Ginneken CAM, van Rossum JM (1971) Identification of the methyl and propyl homologues of CBD, THC and CBN in hashish by a new method of combined gas chromatography-mass spectrometry. Acta Pharm Sued 8:683–684
- Yotoriyama M, Ito I, Takashima D, Shoyama Y, Nishioka I (1980) Plant breeding of *Cannabis*. Determination of cannabinoids by high-pressure liquid chromatography. Yakugaku Zasshi 100:611–614

